ANNUAL REPORT

April 1, 2019 – March 31, 2020

ABOUT NADF

NADF is the first choice for Aboriginal business.

We are a not-for-profit Aboriginal Financial Institution serving entrepreneurs, businesses and communities in Northern Ontario. We offer a variety of services to support Aboriginal business and economic development, including financing, business support, community planning, and workshops.

OUR MISSION

To advance the well being of Aboriginal People in Northern Ontario through business and economic development.



Aboriginal Prosperity



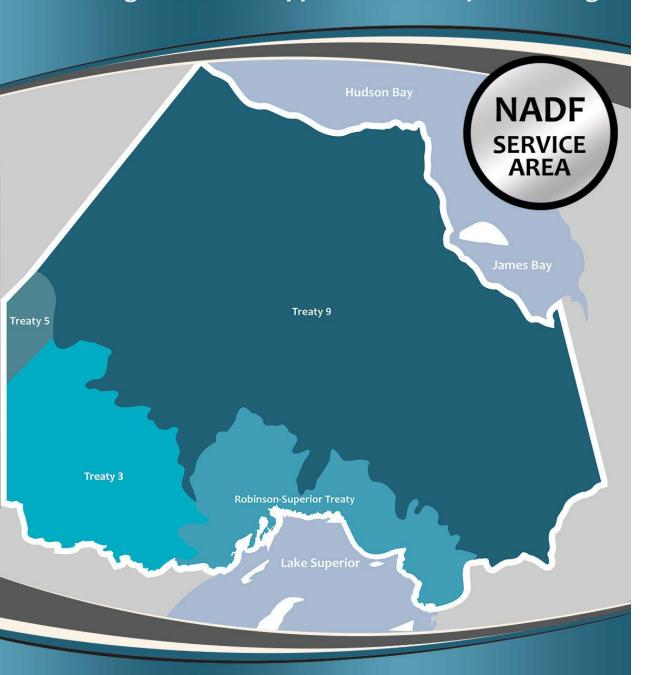
Incorporated Oct 22, 1984



Grand Opening Nov 19, 1987



Financing • Business Support • Workshops • Training



OUR SERVICE AREA

NADF delivers programs and services to Aboriginal People and wholly-ownedor majority-owned Aboriginal businesses located on or off-reserve in Northern Ontario.



Nishnawbe Aski Nation

Treaty 9 and Ontario portion of Treaty 5



Treaty 3

Ontario Portion



Robinson Superior 1850



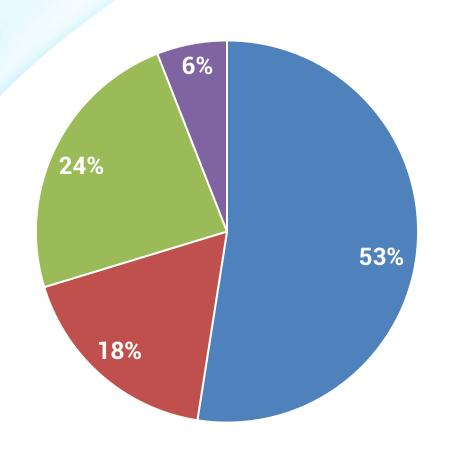
- Aboriginal Entrepreneurs (18 years and older)
- Status (on or off-reserve)
- Aboriginal Organizations

- First Nations Community Based Projects
- Majority Aboriginal-Owned Businesses

LOAN ACTIVITY



LOAN TYPE





Start up



Maintenance

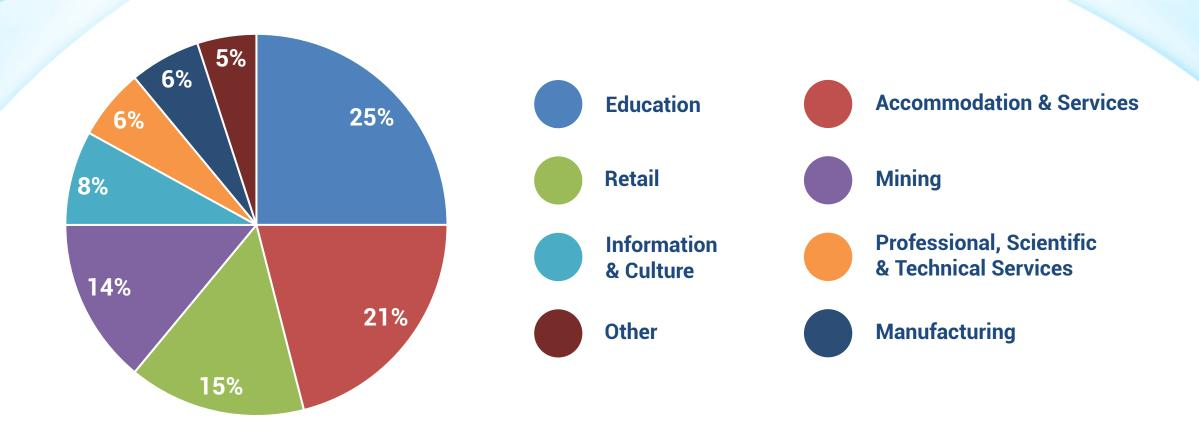


Expansions

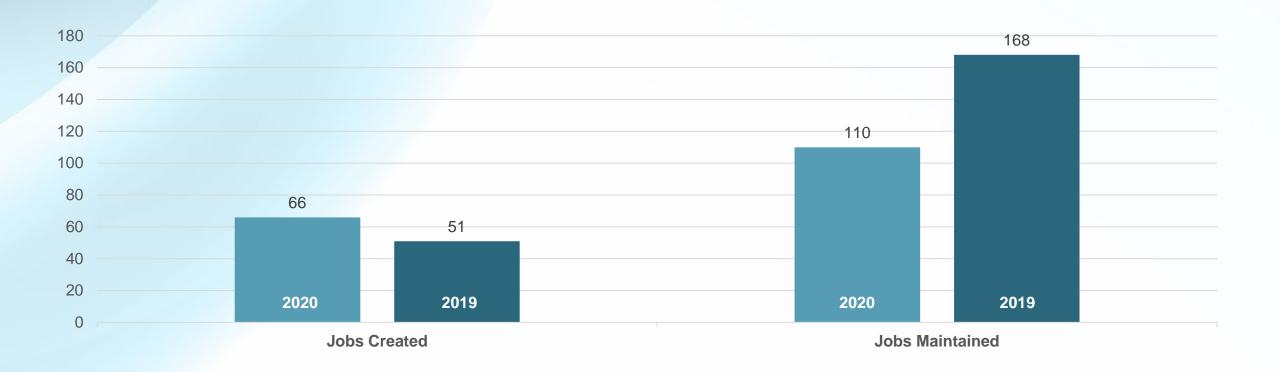


Inventory

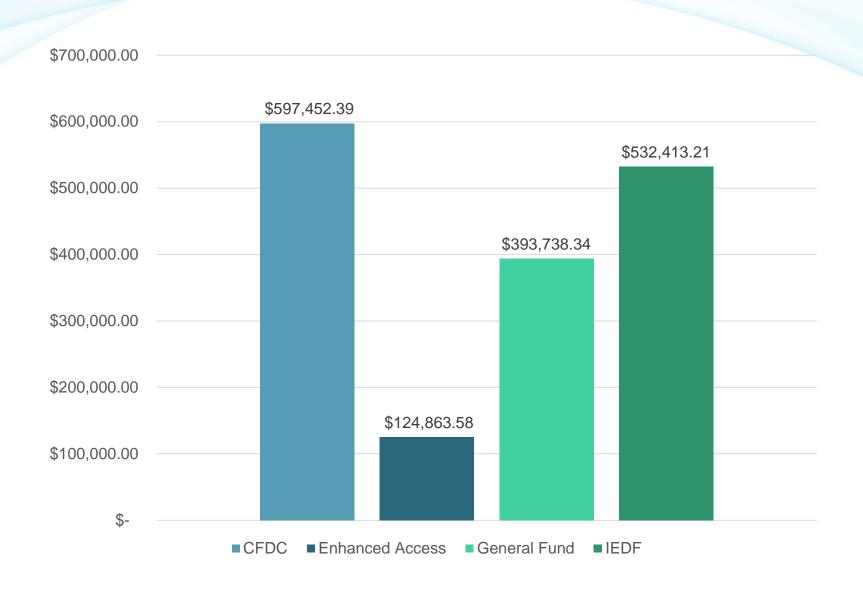
SECTORS



JOB STATS

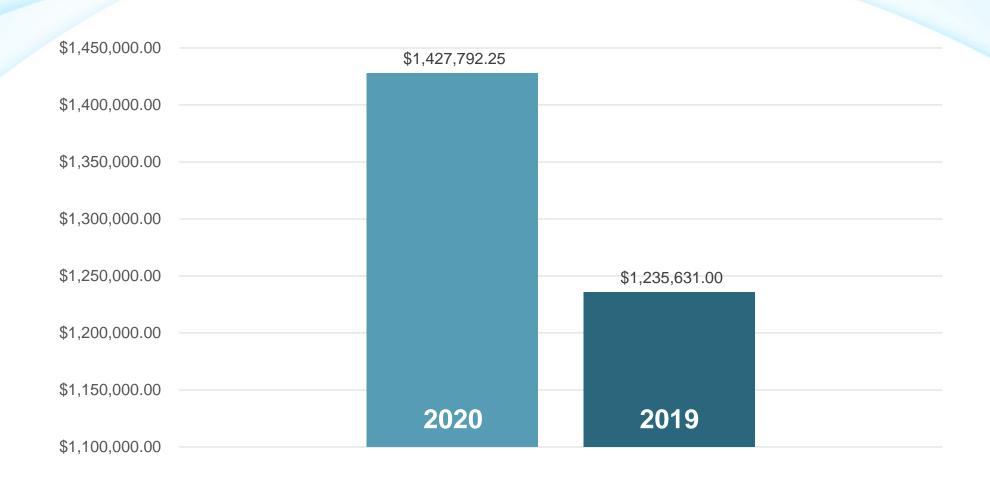


DISBURSEMENT BY LOAN FUND





ABFP FUNDS COMMITTED





ABOUT CCP

CCP Training	Participants	Communities Participating
Annual CCP Workshop (May 2019)	133	46
CCP Orientation Training (October 2019)	48	23
Project Management Training (January 2020)	65	36
Working with Different Perspectives Training (March 2020)*	49	29
Total Participants**	246	

^{*}Postponed due to COVID-19

^{**}March 2020 stats not incl.

ABOUT CCP

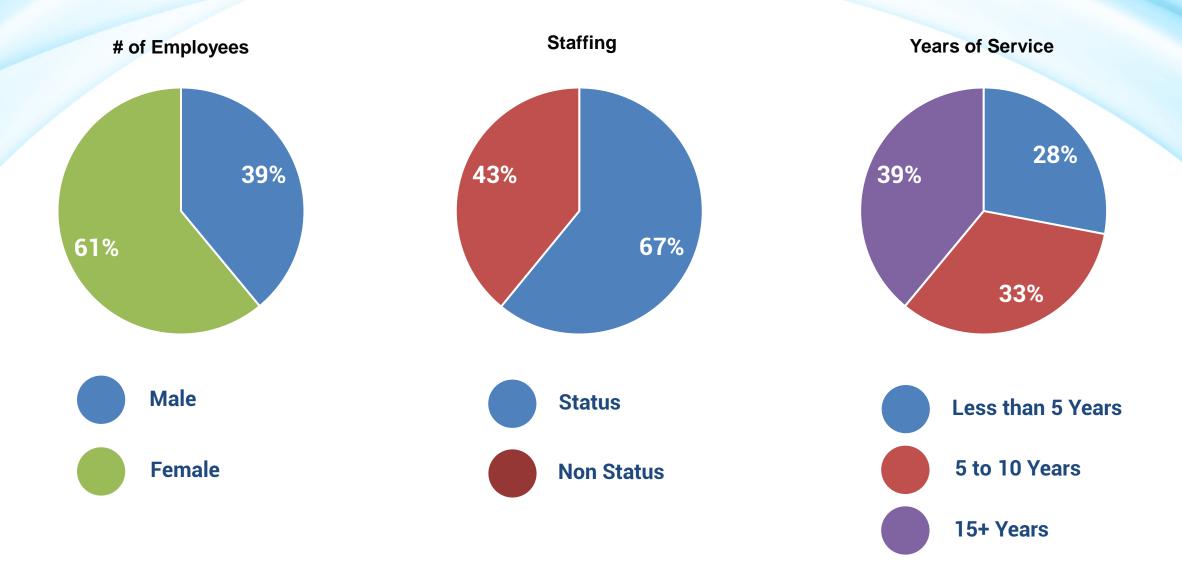
In 2017, Indigenous Services Canada provided funding to thirty-five First Nations within NADF's service area to develop community plans. NADF offers 1:1 support on an by-request basis. Visit ccpontario.org for more information.

89	35	39%
NADF	for CCP	Communities Funded
FN's Serviced by	FN's ISC Funded	% of NADF

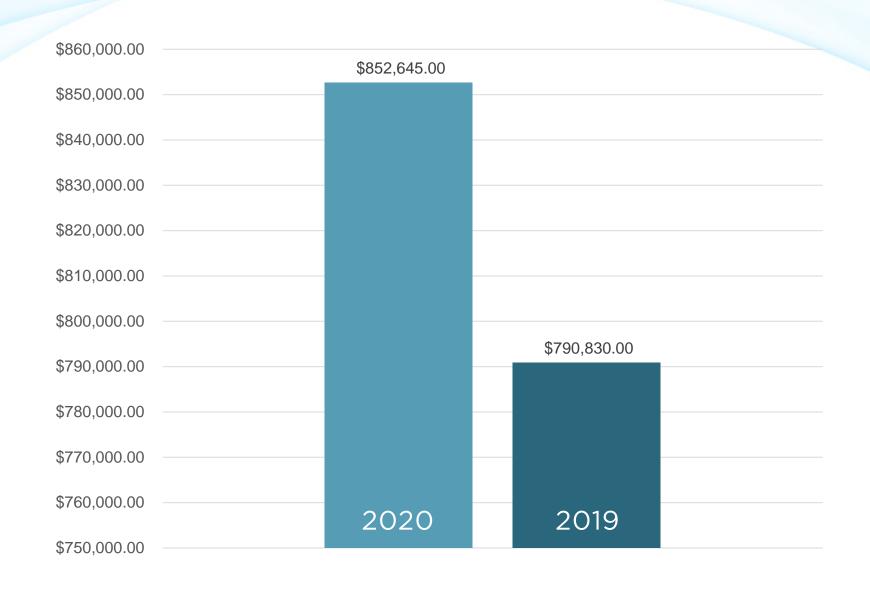
CCP Stage	# of First Nations	1:1 Support from NADF
Year 1	15	3
Year 2	15	3
Year 3	5	2
Total	35	10



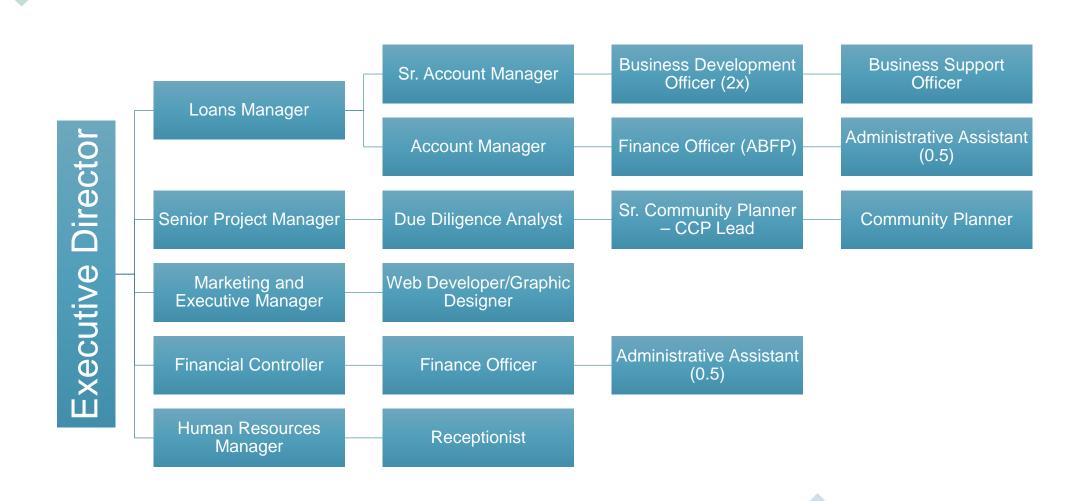
Human Resources



NADF Salaries & Benefits



Organizational Chart

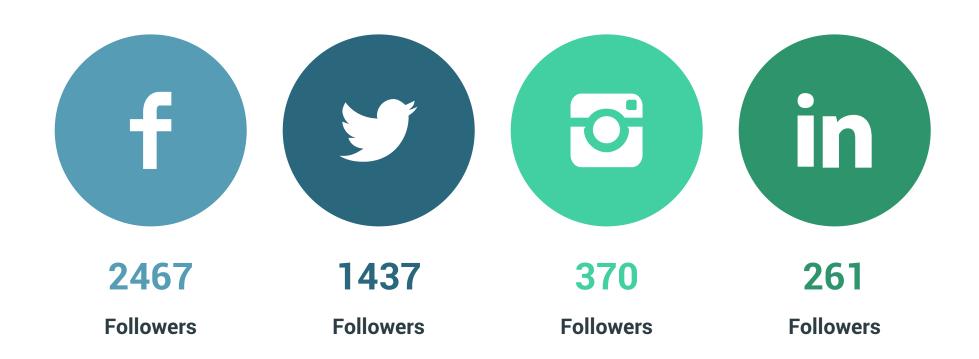


OTHER PROGRAM & SERVICES

At NADF, our Business Support team holds a wealth of knowledge and solutions to help Aboriginal entrepreneurs develop strategic, action-driven plans – no matter what growth phase they're in.



SOCIAL MEDIA STATS



Thank you for attending